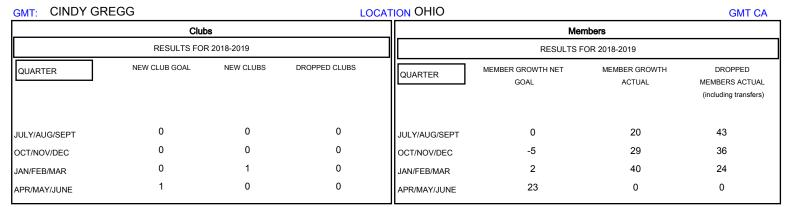
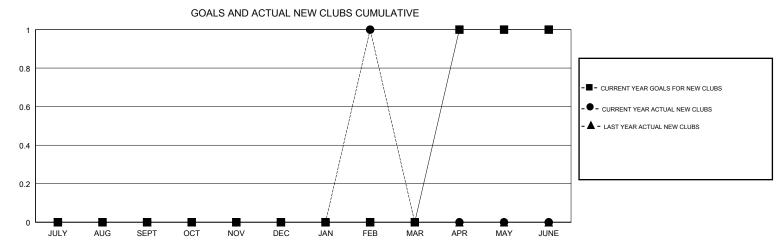


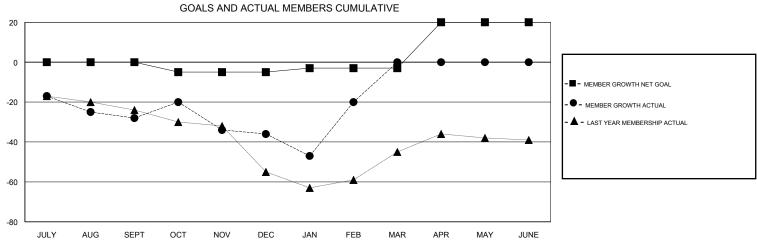
## MONTHLY MEMBERSHIP PROGRESS REPORT

## District 13 OH2

Results as of: 02/28/2019







DROPPED CLUBS: 0  DROPPED MEMBERS		28 CLUBS OF 55 ADDED 1 OR MORE NEW MEMBERS	GENDER DISTRIBUTION  MALE 1,311 (72.91% FEMALE 487 (27.09%)  Women Percentage Fiscal Year Goal: 28%	)
DECEASED	21	CLICK HERE FOR CUMULATIVE MEMBERSHIP DATA	TOTAL FAMILY UNIT MEMBERS	348
CLUB CANCELLED OTHER	0 82		FAMILY MEMBERS PAYING HALF	176
TOTAL	103			